

Cambridge Primary Sample Test For use with curriculum published in September 2020

Mathematics Paper 2

Stage 5

45 minutes

Name	
Additional materials:	Calculator Set square

Tracing paper (optional)

INSTRUCTIONS

- Answer all questions.
- Write your answer to each question in the space provided.
- You should show all your working on the question paper.
- You may use a calculator.

INFORMATION

- The total mark for this paper is 40.
- The number of marks for each question or part question is shown in brackets [].

1 Write the number that is one hundred times greater than 42

																				[1]	

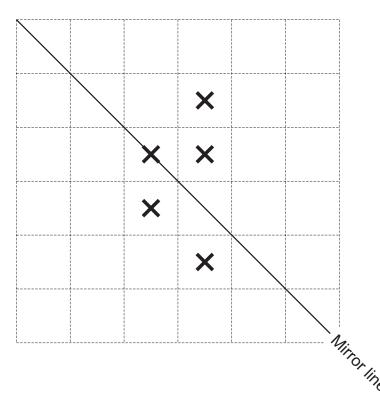
2 Here is a list of symbols.

$$<$$
 = $>$

Write **one** of the symbols in each box to complete each statement.

[1]

3 Draw a cross in **two** more squares to complete this symmetrical pattern.



[1]

4 Calculate $\frac{1}{3} \div 3$

L	I	
----------	---	--

5 This is a sorting diagram for birds.

	Maximum flying height 10 kilometres or more	Maximum flying height 10 kilometres or less
Endangered		
Not endangered		

Here is information about two birds.

Write the **name** of each bird in the correct place on the sorting diagram.

Name: Alpine chough

Maximum flying height: 8077 metres

Endangered



Name: Common crane

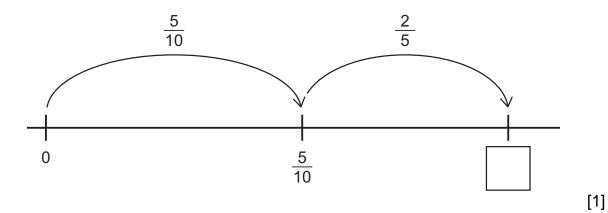
Maximum flying height: 10 058 metres

Not endangered



[1]

6 Write the missing fraction in the box.



7 Draw a ring around all the numbers that are multiples of 4

450

540

504

405

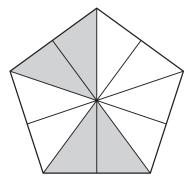
445

544

[1]

8 Here is a regular pentagon.

It is divided into ten equal parts.



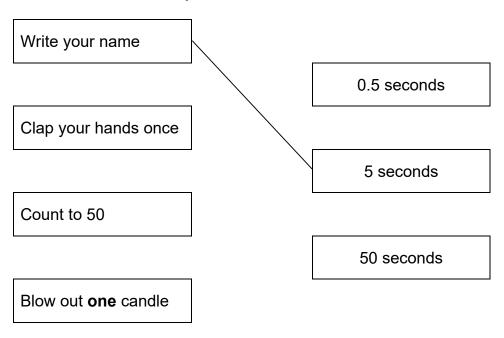
What percentage of the pentagon is shaded?

.....% [1]

9	Here is	an is	ometr	ric gri	d.										
	Join dot	ts to d	draw a	a cub	e.										
		•		•		•		•		•		•		•	
	•		•		•		•		•		•		•		
	•	•	•	•	•	•	•	•	•	•	•	•	•	•	
		•		•		•		•		•		•		•	
	•		•		•		•		•		•		•		
	•	•		•		•		•		•		•		•	
	·	•	·	•	·	•	·	•	·	•	·	•	·	•	
	•		•		•		•		•		•		•		
		•		•		•		•		•		•		•	
	•	•	•	•	•	•	•	•	•	•	•	•	•	•	
	•		•		•		•		•		•		•		
		•		•		•		•		•		•		•	
	•		•		•		•		•		•		•		
	•	-	•	-	•	-	•		•	-	•	-	•		F 4 7
															[1]
10	Lily use	s the	se nu	mber	card	s to m	ake 3	3-digi	t num	bers.					
											[
			3			4			5			6			
	The nea	arest	multip	ole of	10 to	all Lil	ly's nı	umbe	ers is (350					
	Write al	ııne	possi	bie 3	-aigit	numb	ers L	ııy ma	akes.						
															[1]

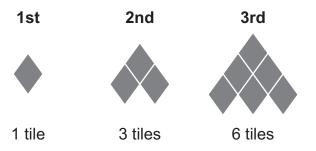
11 Draw a line to match each event to the time it is most likely to take.

One has been done for you.



12 Safia builds shapes with tiles.

The number of tiles in each shape makes a number sequence.



(a)	How many tiles	does Safia	add to the 3rd	shape to make	e the 4th shape?
-----	----------------	------------	----------------	---------------	------------------

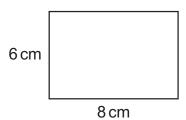
____tiles [1]

[1]

(b) How many tiles are in the 7th shape?

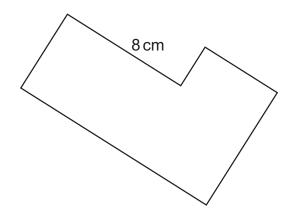
____tiles [1]

	13	Here	is a	rectangle	٠.
--	----	------	------	-----------	----



Not drawn to scale

Angelique uses **two** of these rectangles to make a hexagon.



Not drawn to scale

(a) What is the area of the hexagon?

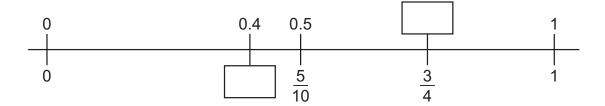
cm ² [1		cm^2	[1
--------------------	--	--------	----

(b) What is the perimeter of the hexagon? Show your working.

С	m	[2]

14 Here is a number line.

It shows decimals and fractions.



Write the correct number in each box.

[2]

15 Chen's hens lay 365 eggs. 26 eggs are broken.

Chen packs the rest of the eggs into boxes of 6

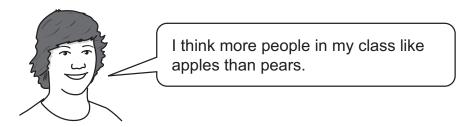
How many boxes does Chen completely fill?

boxes [1]

16 Write one digit in each box to make this correct.

[1]

17 Oliver says,



Oliver collects some data to find out.

Tick (\checkmark) all the information Oliver must collect to find	out if he is correct.
The number of people in his class who like apples.	
The names of the people in his class.	
The number of people in his school who like pears.	
The number of people in his class who like pears.	
The number of people in his class who like oranges.	

[1]

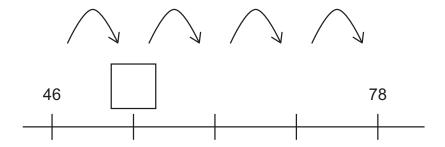
1	8	Look	at this	set of	numbers
	u	LOUK	at tills	SCL OI	HUHHDUIS

	150 625 400 175 225	
	Complete the statements.	
	The numbers in the set are all divisible by 1, and	
	The numbers in the set that are divisible by 50 are	[2]
19	Here is a set of digit cards.	
	0 1 2 3 4 5 6 7 8 9	
	Hassan puts them in a bag and picks one card.	
	Tick (✓) the statement that is least likely .	
	Hassan picks an odd number.	
	Hassan picks a number less than 5	
	Hassan picks number 9	
	Hassan nicks a number between 4 and 7	

[1]

20 Here is part of a sequence on a number line.

The sequence increases by the same number each time.

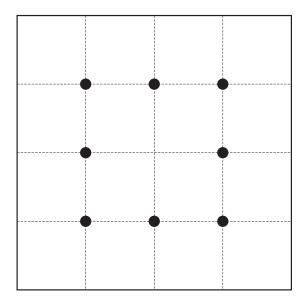


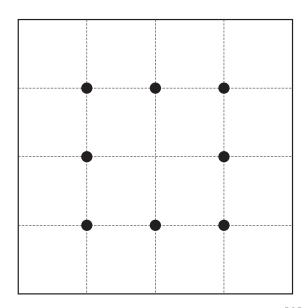
Write the correct number in the box.

[1]

21 Here are some dots on two grids of squares.

Join dots to make a **different** isosceles triangle on each grid.

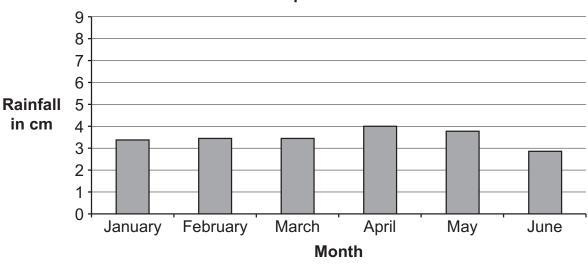




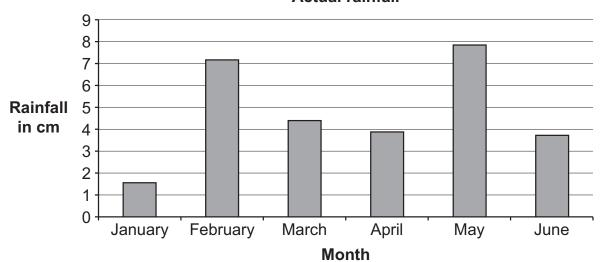
[2]

22 Here is some information about rainfall in a town.





Actual rainfall

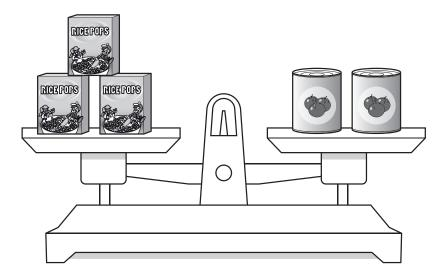


(a)) In how many months was the	actual rainfall	greater than	the expected rainfa	all?
		••••		months	[1]

(b) In which month was the actual rainfall closest to the expected rainfall?


[1]

23 Three identical boxes balance with two identical cans.



Each item has a mass between 300 and 500 grams.

(a) Write possible masses for the boxes and cans.



[1]

(b) Write different possible masses for the boxes and cans.





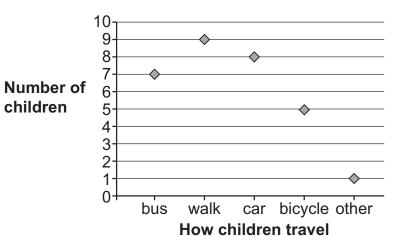
[1]

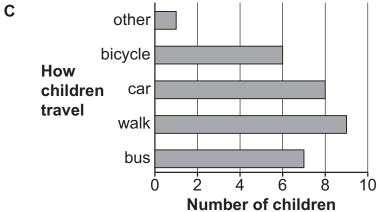
24 Here is some information about how children travel to school.

Α

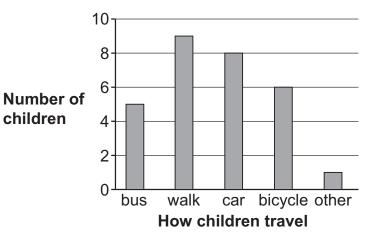
How children travel	Number of children
bus	
walk	
car	
bicycle	
other	

В





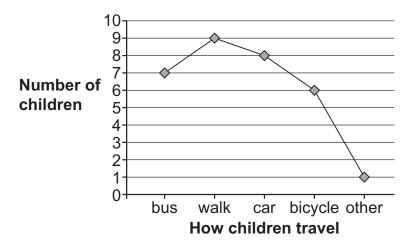
D



(a) Which two charts show the same inform

and	[1	1

(b) Anastasia draws this graph to show the information in the tally chart.

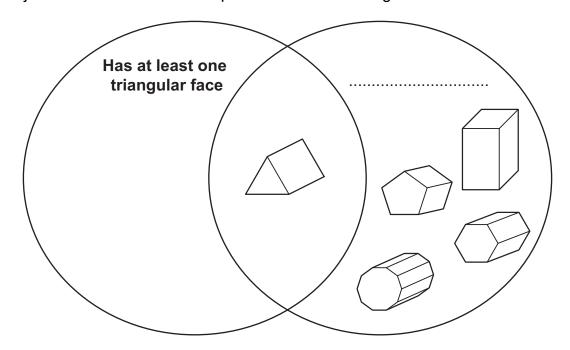


Mia says,

'You should not connect the dots with lines.'

Explain why Mia is correct.

25 Rajiv has sorted some 3D shapes onto this Venn diagram.




(a) Complete the missing label.

[1]

(b) Write the name of a shape that can go in the empty part of the Venn diagram.

	[1]	
 	L'.	J

26 Pierre has five number cards.




The median of the numbers is 6

The mode of the numbers is 3

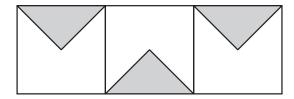
Write the missing numbers on the cards.

[1]

27 One quarter of this square tile is shaded.



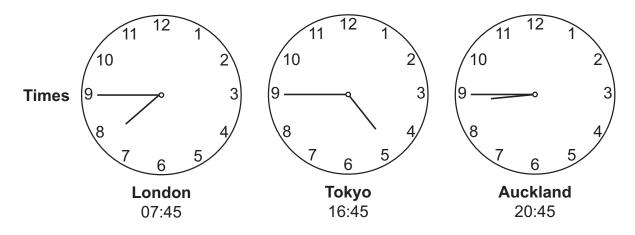
Yuri joins three tiles to make a rectangle.



What **percentage** of the rectangle is shaded?

0/2	[1]
/0	[י]

28 These clocks show the time in different parts of the world when it is 07:45 in London.



What is the time in Tokyo when it is midnight in Auckland?

29 Four people run a 40 kilometre race. They each record their times.

Jamila runs the race in the shortest time.

Mike runs the race in 270 minutes.

Carlos runs each kilometre in 7 minutes.

Gabriella runs the race in 30 seconds less than 5 hours.

Write the names next to the correct times in the table.

Time	Name
4.5 hours	
4 hours and 40 minutes	
299.5 minutes	
4.1 hours	

[2]

Copyright © UCLES, 2020
Cambridge Assessment International Education is part of the Cambridge Assessment Group. Cambridge Assessment is the brand name of the University of Cambridge Local Examinations Syndicate (UCLES), which itself is a department of the University of Cambridge.

Permission to reproduce items where third-party owned material protected by copyright is included has been sought and cleared where possible. Every reasonable effort has been made by the publisher (UCLES) to trace copyright holders, but if any items requiring clearance have unwittingly been included, the publisher will be pleased to make amends at the earliest possible opportunity.